Shuffle Games IIC

Regional Referral Expert Job Aide



Welcome to the **Shuffle Games** team!

So, you've expressed interest in becoming a regional referral expert.

Here is a step-by-step instruction packet you need to get up & running.

This packet will cover Facebook Marketplace ads, Craigslist ads and referring potential local customers. Once you've created the ads or referred someone, you'll have a little bit of maintenance. Then sit back, wait for a sale and collect your \$100 referral fee. Yes, you read that correctly – a \$100 referral fee for each item sold!

If at any time you have any questions about responsibilities or expectations, please send an email to info@shufflegamesllc.com (Subject line: Regional Referral Expert) and our staff will get you the answer you need.



Shuffle Games IIC



Section 1 Facebook Warketplace (Id Shuffle Golf Table





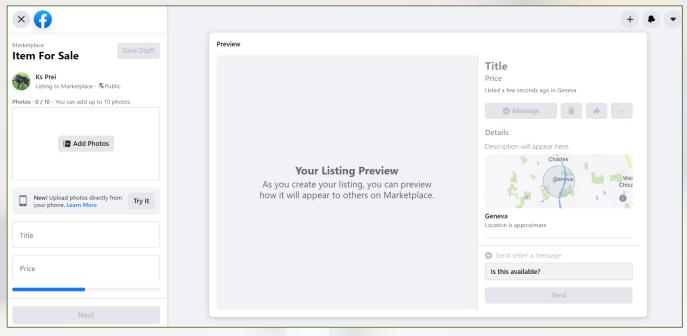
1. Go to your Facebook page and look down the left-most column for Marketplace Q Search Facebook Your account **9** a 2. On the next screen, click on Create New Listing Friends Marketplace Pages Q Search Marketplace Browse All Marketplace Live Shopping Groups Notifications Your Account See More

+ Create New Listing





3. The next screen will look similar to this except for your Facebook picture & id on the left and the map & city on the right will be where you live.

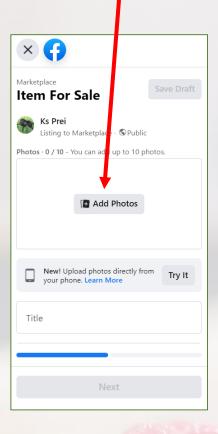


4. In the following steps, the screen prints will just focus on the section on the left where your updates will be made. The preview on the right will update real-time as you type in the fields on the left.





5. Click on Add Photos and copy the 10 pictures you previously saved to your computer.





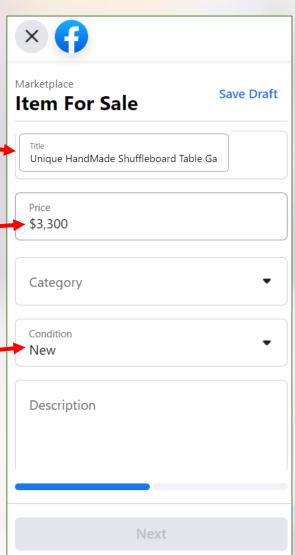


Facebook Marketplace (Ids





- 6. Scroll down to the Title field
 - a) Copy this text:
 - <u>Unique Handmade Shuffleboard Table Game</u>
 - b) Click in the Title field box and paste the copied text
- 7. Click on the Price field and enter **3300**
- 8. Scroll down and skip the Category field
- 9. Select the Condition field and New







10. The Description field

a) Copy this text in the box below:

Shuffle Golf 12ft shuffleboard table includes:

**SHIPPING IS INCLUDED!!

- · Solid wood cabinet 12ft long by 27in wide by 31in high
- Legs with adjustable feet
- 2 1/4in thick playing tops made from reclaimed bowling alley lanes sealed with a clear, durable epoxy resin 11ft 6in long by 18in wide
- Standard playing top includes graphic decals with a golf theme. Upgraded top has the graphics done with differently colored epocy resin (+\$500)
- One set of shuffleboard pucks (4 blue, 4 red) with our SG logo
- One can of #3 shuffleboard speed powder
- 72 Scorecards & 36 SG mini pencils used during game play. Backside of card has game rules and our company's contact info
- An undercabinet mounted drawer designed to hold your mini pencils, scorecards, dry erase markers and eraser
- An 18in by 24in Dry Erase Scoreboard with game play rules
- Dry Erase Marker and Eraser

Shipping & Delivery

- 1. All tables and playing tops are handcrafted. As such, your table will be ready to ship in 4.5 weeks.
- 2. Unlike other places, we'll send you updates on the progress of your table.
- 3. Once your table has shipped, you'll get a tracking number.
- 4. After delivery, follow the easy-to-use assembly instructions and you'll be playing in no time!

https://www.shufflegamesllc.com/

b) Paste into the Description field

11. Hit *Next*





Marketplace

Edit Listing

Save Draft

Description

Shuffle Golf 12ft shuffleboard table includes:

- Solid wood cabinet 12ft long by 27in wide by 31in high
- Legs with adjustable feet
- 2 1/4in thick playing tops made from reclaimed bowling alley lanes sealed with a clear, durable epoxy resin - 11ft 6in long by 18in wide.
- Standard playing top includes graphic decals with a golf theme. Upgraded top has the graphics done with differently colored epoxy resin (+\$500)
- One set of shuffleboard pucks (4 blue, 4 red) with our SG logo
- One can of #3 shuffleboard speed powder
- 72 Scorecards & 36 SG mini pencils used during game play. Backside of card has game rules and our company's contact info
- An undercabinet mounted drawer designed to hold your mini pencils.

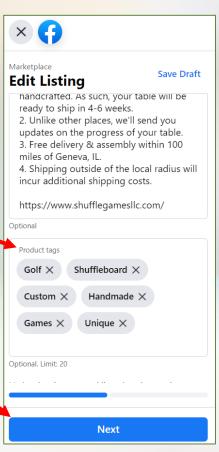
Next





- 12. Scroll down to the Product Tags field
 - a) Enter each of these tags separately hitting *Enter* each time
 - Golf Shuffleboard Custom Handmade Games Unique
 - If you made a typo in any of the tags, just hit the X to delete it and then re-add the item

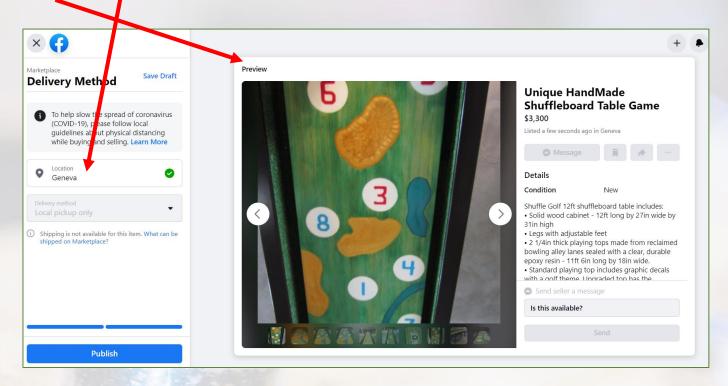
13. That's the last field in the FB listing. You can now hit Next to create the ad







- 14. This is the next screen.
 - a) Verify that the Location shows the town/area where you live. You may change it on the left if its not correct
 - b) The Preview on the right will show your listing/ad.

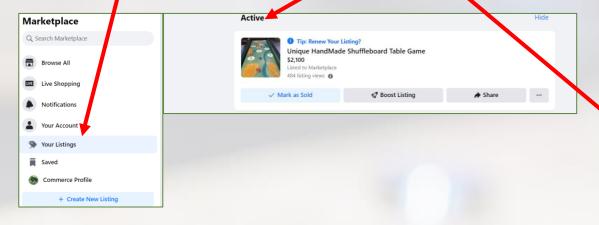


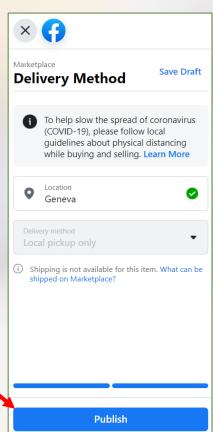




15. You're ready to hit Publish.

16. Your Listings should now show as Active. Congrats, you're now posted and visible to FB Marketplace!







Shuffle Games UC



Section 2 Facebook Marketplace (Id Shuffle Golf Playing Cp





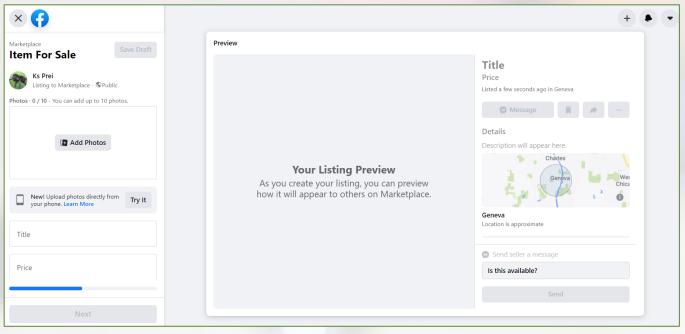
1. Go to your Facebook page and look down the left-most column for Marketplace Q Search Facebook Your account **9** a 2. On the next screen, click on Create New Listing Friends Marketplace **Pages** Q Search Marketplace Browse All Marketplace Live Shopping Groups Notifications Your Account See More

+ Create New Listing





3. The next screen will look similar to this except for your Facebook picture & id on the left and the map & city on the right will be where you live.




4. In the following steps, the screen prints will just focus on the section on the left where your updates will be made. The preview on the right will update real-time as you type in the fields on the left.





5. Click on Add Photos and copy the 10 pictures you previously saved to your computer.

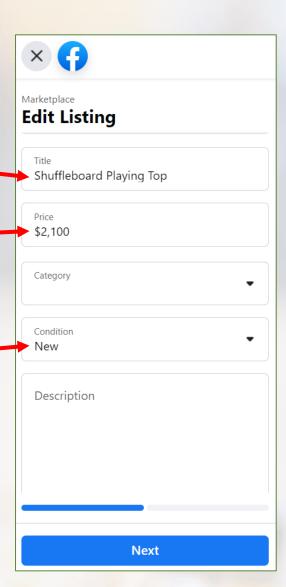








- 6. Scroll down to the Title field
 - a) Copy this text:
 - Shuffleboard Playing Top
 - b) Click in the Title field box and paste the copied text
- 7. Click on the Price field and enter **2100**
- 8. Scroll down and skip the Category field
- 9. Select the Condition field and <u>New</u>







10. The Description field

a) Copy this text in the box below:

Shuffle Golf Playing Top

You've got an existing shuffleboard table but would like to play our Shuffle Golf game. Buy this top, gently take your current playing top out of the cabinet and put ours on. Boom, you're playing in a matter of minutes!

**SHIPPING IS INCLUDED!!

All Shuffle Golf playing tops have these features and items:

- 2 1/4in thick playing tops made from reclaimed bowling alley lanes sealed with a clear, durable epoxy resin 11ft 6in long by 18in wide.
- Standard playing top includes graphic decals with a golf theme. Upgraded top has the graphics done with differently colored epoxy resin (\$500 upgrade).
- One set of shuffleboard pucks (4 blue, 4 red) with our SG logo.
- 72 Scorecards & 36 SG mini pencils used during game play. Backside of card has game rules.
- An 18in by 24in Dry Erase Scoreboard with game play rules. Dry Erase Marker and Eraser.

Table Logo Option:

Our playing tops come with our SG flagstick logo. But you say, "Hey, I'd like to personalize my table with my own logo". This option is or you. What is the difference between vector and raster artwork?

- Vectored Graphics composed of: Lines and Curves. Formats: AI, SVG, EPS, PDF
- Raster Graphics composed of: Pixels. Formats: PSD, JPG, GIF, PNG, EPS, PDF.

Shipping & Delivery

- 1. All tables and playing tops are handcrafted. As such, your table will be ready to ship in 4-6 weeks.
- 2. Unlike other places, we'll send you updates on the progress of your table.
- 3. Once your table has shipped, you'll get a tracking number.
- 4. After delivery, follow the easy-to-use assembly instructions and you'll be playing in no time

https://www.shufflegamesllc.com/

b) Paste into the Description field

11. Hit **Next**





Marketplace

Edit Listing

Description

Shuffle Golf Playing Top

You've got an existing shuffleboard table but would like to play our Shuffle Golf game. Buy this top, gently take your current playing top out of the cabinet and put ours on. Boom, you're playing in a matter of minutes!

**SHIPPING IS INCLUDED!!

All Shuffle Golf playing tops have these features and items:

- 2 1/4in thick playing tops made from reclaimed bowling alley lanes sealed with a clear, durable epoxy resin - 11ft 6in long by 18in wide.
- Standard playing top includes graphic decals with a golf theme. Upgraded top has the graphics done with differently colored epoxy resin (\$500 upgrade).

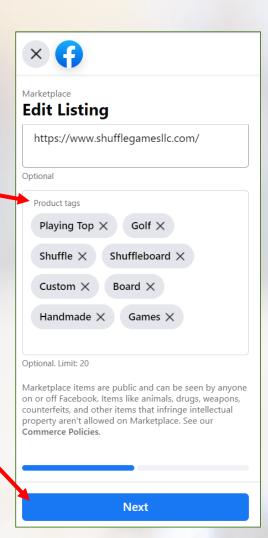
Next





- 12. Scroll down to the Product Tags field
 - a) Enter each of these tags separately hitting *Enter* each time
 - <u>Playing Top Golf Shuffle Shuffleboard</u>
 <u>Custom Board Handmade Games</u>
 - If you made a typo in any of the tags, just hit the X to delete it and then re-add the item

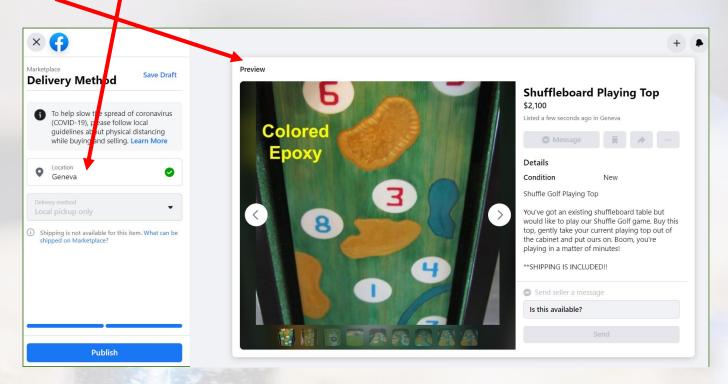
13. That's the last field in the FB listing. You can now hit Next to create the ad







- 14. This is the next screen.
 - a) Verify that the Location shows the town/area where you live. You may change it on the left if its not correct
 - b) The Preview on the right will show your listing/ad.

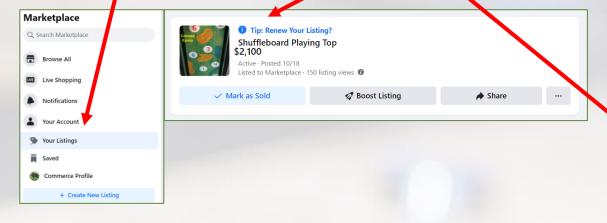


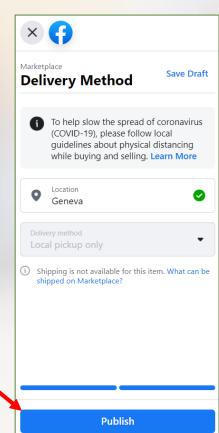




15. You're ready to hit Publish.

16. Your Listings should now show as Active. Congrats, you're now posted and visible to FB Marketplace!







Shuffle Games UC



Section 3 Facebook Marketplace (Ids Maintenance & Responsibilities



Facebook Marketplace (Ids Maintenance & Responsibilities



1. Next steps:

- a) Send an email to <u>info@shufflegamesllc.com</u> (Subject line: Regional Referral Expert) with a link to <u>both</u> your new listings/ads (the shuffleboard table and the playing top.
- b) When a prospective customer contacts you via Facebook IM to ask about your ad, please point them to our website and have them fill out a request for a quote https://www.shufflegamesllc.com/shuffle-golf. They should add your name in the Comments box on the quote form. If they end up buying a shuffleboard table from us, we will send you your \$100 referral fee as soon as their table ships.
- c) Every 7-10 days, go back into your FB Marketplace listings and Renew them. This will put the ads back in front of potential customers. At this time, also take note how many listing views your ads have.



Shuffle Games UC



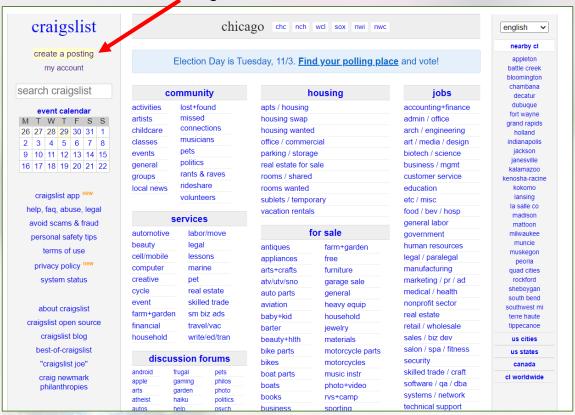
Section 4
Craigslist (Ids
Shuffle Golf Table





1. If you do not currently have an Account on Craigslist, create an account first then follow the instructions below.

Go to Craigslist and hit Create A Posting







3. Choose a Location and then hit C	choose the location that fits best:
	city of chicago north chicagoland west chicagoland south chicagoland northwest indiana northwest suburbs please note: your posting will also appear on the main chicago site. continue
4. Next, select For Sale By Owner	please limit each posting to a single area and category, once per 48 hours what type of posting is this: (see prohibited list before posting.)
	job offered gig offered (I'm hiring for a short-term, small or odd job) resume / job wanted housing offered housing wanted
	for sale by owner for sale by dealer wanted by owner
	wanted by dealerservice offered
	○ community ○ event / class
	continue





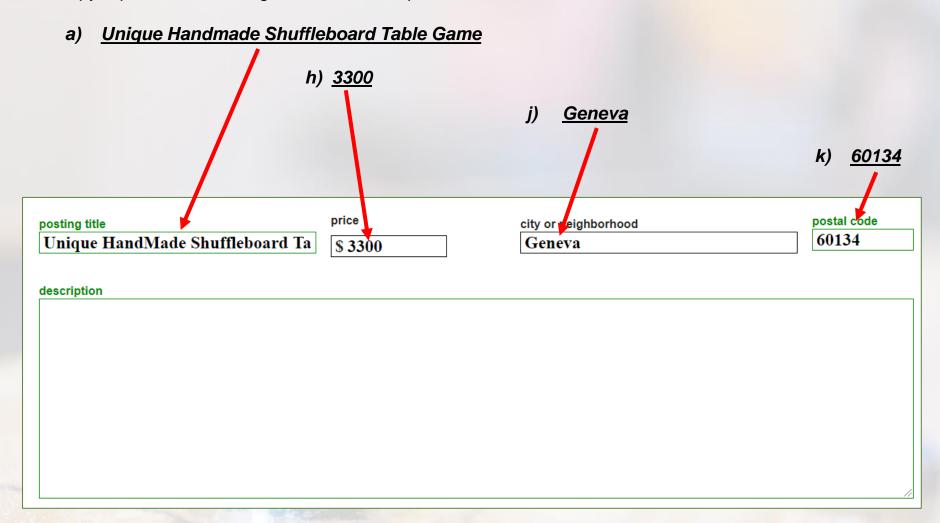
5. Select Toys & Games By Owner.

	○ antiques - by owner
	o appliances - by owner
	o arts & crafts - by owner
	O furniture - by owner
	garage & moving sales (no online or virtual sales here please)
	○ general for sale - by owner
	O health and beauty - by owner
	O heavy equipment - by owner
	O household items - by owner
	○ jewelry - by owner
	O materials - by owner
	O motorcycle parts - by owner
١	O motorcycles/scooters - by owner (\$5 per post)
١	O musical instruments - by owner
١	O photo/video - by owner
1	rvs - by owner (\$5 per post)
	sporting goods - by owner (no firearms, ammunition, pellet/BB guns, stun guns, etc.)
	tickets - by owner (one event per posting; please do not sell tickets for more than face value)
	tools - by owner
	o toys & games - by owner
	○ trailers - by owner
	○ video gaming - by owner
	O wanted - by owner





6. Copy & paste the following text into their respective fields below

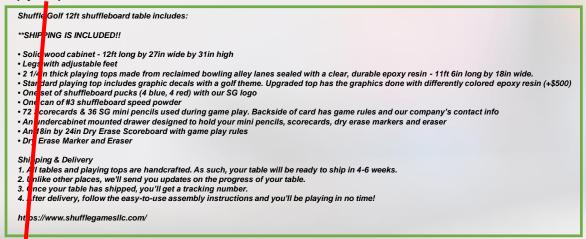


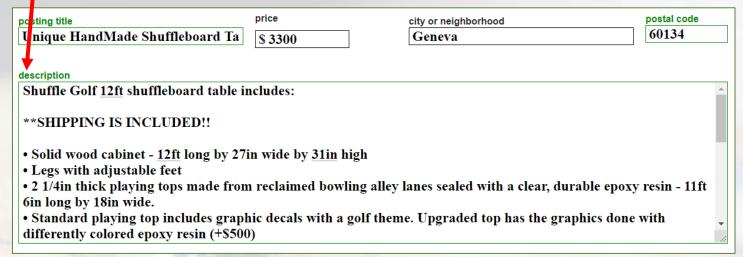




10. The Description field

a) Copy & paste this text in the box below:









11. Scroll down to the Posting Details and fill out accordingly

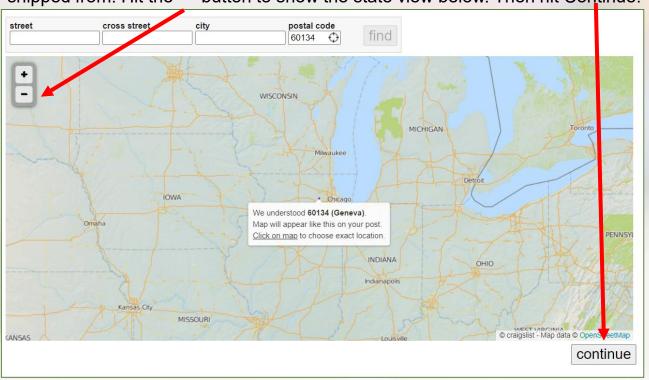
	posting details make / manufacturer Shuffle Games model name / number size / dimensions 12ftL x 27W x 31H	language of po english condition new	▼	cryptocurrency ok delivery available include "more ads by this use	r" link
Your email addres	contact info info@shufflegamesllc.com replies use CL mail relay [2]	phone/text show my phone number phone number	□ phone calls OK extension	□ text/sms OK contact name	
Leave these be	location info show my address street	about other services, products o	city r commercial interests		continue

12. That's the last field on this screen. You can now hit Continue.





13. This is the next screen. The postal code carried forward from the last screen. This is where the table will be shipped from. Hit the "-" button to show the state view below. Then hit Continue.

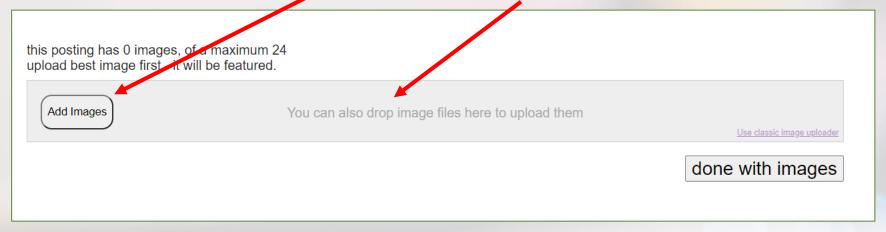






14. This is the next screen. Click on Add Images and copy the 10 pictures you previously saved to your computer.

You can also Drop the images here.

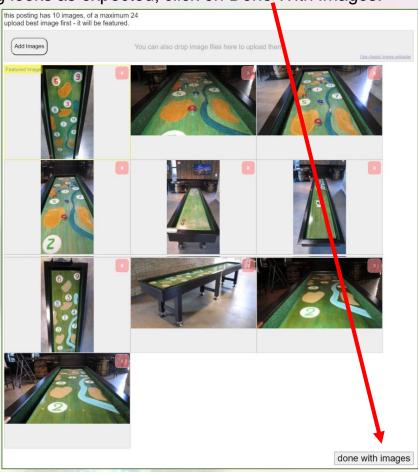






15. This is the next screen after you uploaded the pictures.

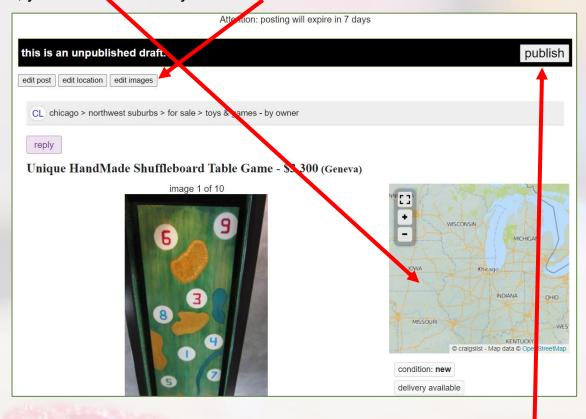
If everything looks as expected, click on Done With Images.







16. You may need to hit the "-" to zoom out to more of a state view. Read through the ad to see if any changes are needed. If so, you can slick on any of the Edit buttons.



17. You can now click Publish!





18. You'll know you're successful if you see the screen below!

CL chicago > northwest suburbs > for sale > toys & games - by owner >

Thanks for posting! We really appreciate it!

- View your post at chicago.craigslist.org/nwc/tag/d/geneva-unique-handmade-shuffleboard/7222358183.html
- Manage your post
- Return to your account page



Shuffle Games IIC



Section 5
(raigslist (Ids
Shuffle Golf Playing Op




Craigslist (Ids Shuffle Golf Playing Cp



1. If you do not currently have an Account on Craigslist, create an account first then follow the instructions below.

Go to Craigslist and hit Create A Posting







3. C	Choose a Location and then hit C	choose the location that fits best:
		city of chicago north chicagoland west chicagoland south chicagoland northwest indiana northwest suburbs please note: your posting will also appear on the main chicago site. continue
4. N	lext, select For Sale By Owner	please limit each posting to a single area and category, once per 48 hours what type of posting is this: (see prohibited list before posting.) job offered gig offered (I'm hiring for a short-term, small or odd job) resume / job wanted housing offered housing wanted for sale by owner for sale by dealer wanted by owner wanted by dealer service offered community event / class
		continue





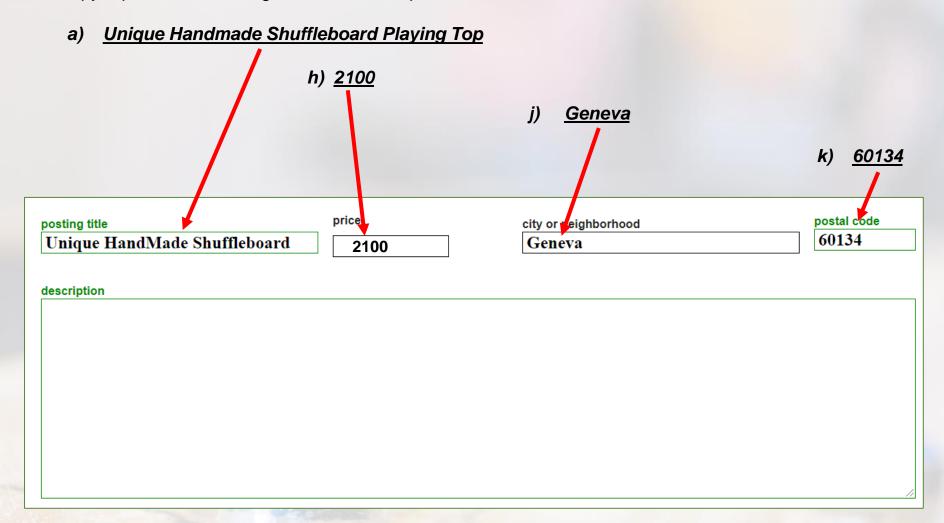
5. Select Toys & Games By Owner.

	○ antiques - by owner				
○ appliances - by owner					
	arts & crafts - by owner				
○ furniture - by owner					
	○ garage & moving sales (no online or virtual sales here please)				
	○ general for sale - by owner				
	○ health and beauty - by owner				
	○ heavy equipment - by owner				
	O household items - by owner				
	○ jewelry - by owner				
	○ materials - by owner				
	○ motorcycle parts - by owner				
○ motorcycles/scooters - by owner (\$5 per post)					
١	○ musical instruments - by owner				
١	○ photo/video - by owner				
١	rvs - by owner (\$5 per post)				
1	sporting goods - by owner (no firearms, ammunition, pellet/BB guns, stun guns, etc.)				
	tickets - by owner (one event per posting; please do not sell tickets for more than face value)				
tools - by owner					
	o toys & games - by owner				
	○ trailers - by owner				
	○ video gaming - by owner				
	○ wanted - by owner				





6. Copy & paste the following text into their respective fields below

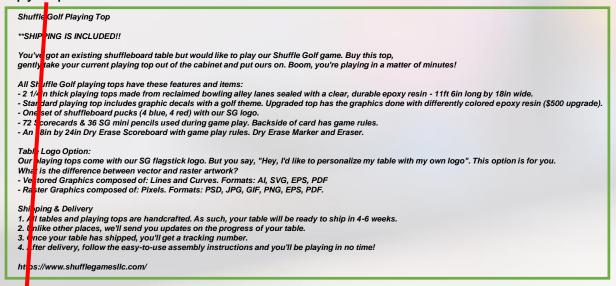






10. The Description field

a) Copy & paste this text in the box below:

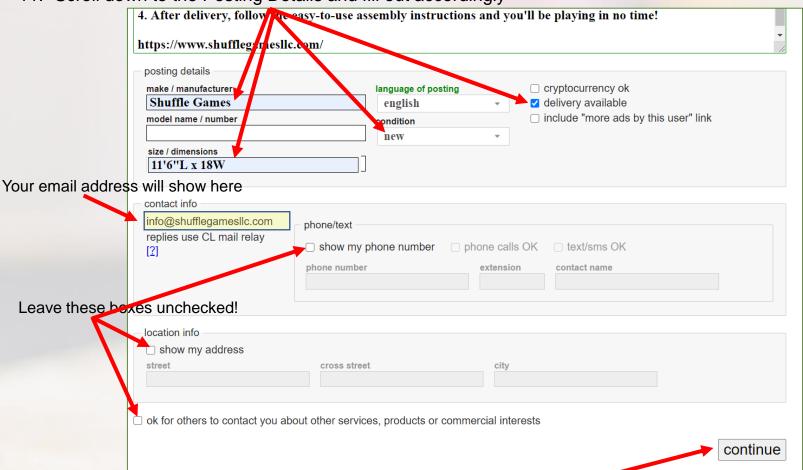


posting title	price	city or neighborhood	postal code				
Unique Handmade Shufflebo	ard Pla \$ 2100	Geneva	60134				
description							
Shuffle Golf Playing Top							
Shuffle Golf Fraying Top							
LIGHT TO THE TENTH							
**SHIPPING IS INCLUDED!!							
You've got an existing shuffleboard table but would like to play our Shuffle Golf game. Buy this top,							
gently take your current playing top out of the cabinet and put ours on. Boom, you're playing in a matter of							
minutes!							
All Shuffle Golf playing tops have these features and items:							
			11				
- 2 1/4in thick playing tops m	ade from reclaimed bowl	ing alley lanes sealed with a clear, du	rable epoxy resin - 11ft				





11. Scroll down to the Posting Details and fill out accordingly

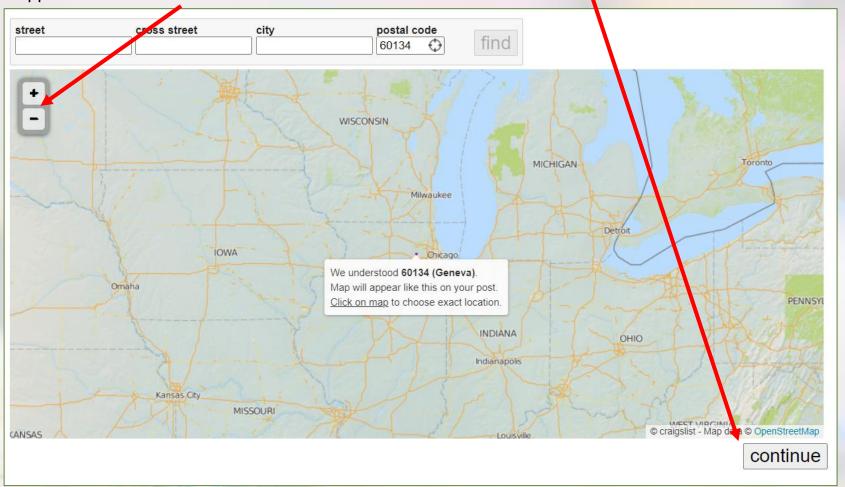


12. That's the last field on this screen. You can now hit Continue.





13. This is the next screen. The postal code carried forward from the last screen. This is where the table will be shipped from. Hit the "-" button to show the state view below. Then hit Continue.

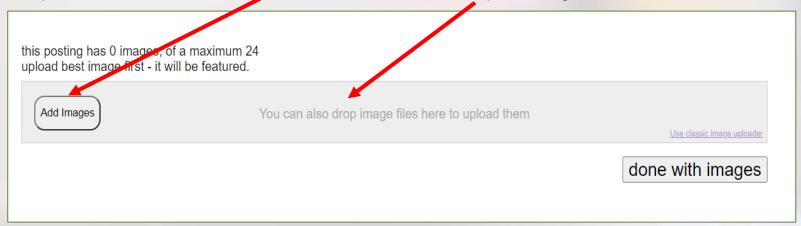






14. This is the next screen. Click on Add Images and copy the 10 pictures you previously saved to your computer.

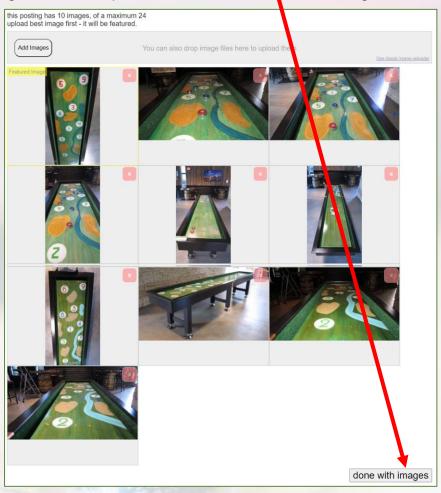
You can also Drop the images here.







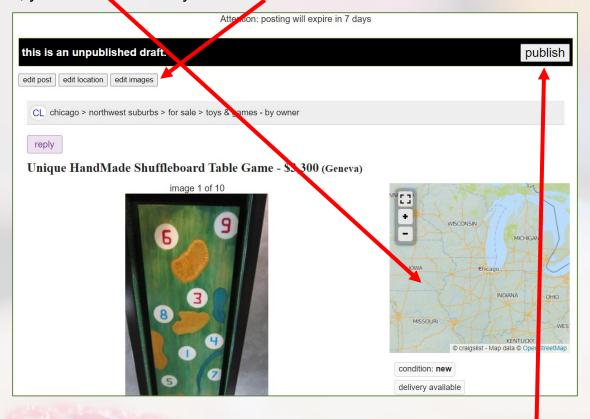
15. This is the next screen after you uploaded the pictures.
If everything looks as expected, click on Done With Images.







16. You may need to hit the "-" to zoom out to more of a state view. Read through the ad to see if any changes are needed. If so, you can slick on any of the Edit buttons.



17. You can now click Publish!





18. You'll know you're successful if you see the screen below!

CL chicago > northwest suburbs > for sale > toys & games - by owner >

Thanks for posting! We really appreciate it!

- View your post at chicago.craigslist.org/nwc/tag/d/geneva-unique-handmade-shuffleboard/7222358183.html
- Manage your post
- Return to your account page



Shuffle Games IIC



Section 6

(raigslist Ads)

Maintenance & Responsibilities



Craigslist (Ids Maintenance & Responsibilities



1. Next steps:

- a) Send an email to <u>info@shufflegamesllc.com</u> (Subject line: Regional Referral Expert) with a link to <u>both</u> your new listings/ads (the shuffleboard table and the playing top).
- b) When a prospective customer contacts you via email from Craigslist to ask about your ad, please point them to our website and have them fill out a request for a quote https://www.shufflegamesllc.com/shuffle-golf. They should add your name in the Comments box on the quote form. If they end up buying a shuffleboard table from us, we will send you your \$100 referral fee as soon as their table ships.
- c) Every 7-10 days, go back into your Craigslist listings and Renew them.



(Ippendix



- 1. Pictures for the Shuffle Board Table
 - a) Go to this Google drive link
 - b) Next, double click on the folder named Shuffle Golf Table
 - c) Right-click.....